Alta IHC 2019 Season Report





Index

- 2. Index
- 3. Season Summary
- 4. Season Data
- 5. 2019 Fires
- 6. Crew Organization Chart

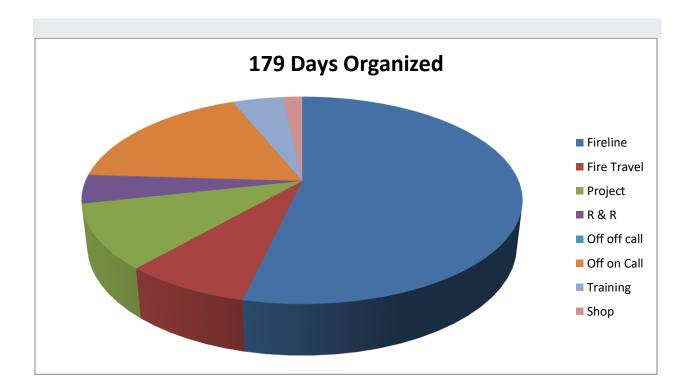
Season Summary

On April 22nd 2019, the Alta Hotshots welcomed back 16 crew members from previous seasons and added 7 new hires for the 2019 fire season; the crew completed 80 hours of critical training and successfully passed a base review before going nationally available on May 2nd.

The 2019 fire season started slow with our first fire dispatch coming on June 11th – the slow start allowed the crew to complete 5 weeks of critical fuels reduction work within the State of Utah. The fuels reduction work was beneficial not only for the areas we worked in but also for the crew as we were able to start building crew cohesion in a work environment.

The season was filled with diverse assignments ranging from large scale firing operations to mopping-up grass fires in the desert. Multiple details and training assignments were ongoing throughout the season and these assignments ranged from a season long Squad Leader detail to incident specific DIVS, TFLD, CRWB, ENGB, HEQB, FFT1, ICT4, and ICT5 training assignments.

Overall, it was a challenging yet successful season - the crew was assembled for 179 days and in that time was assigned to 19 fires in 6 states; 16 task books were completed and countless training opportunities seized throughout the season.

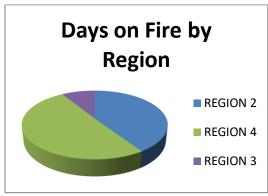


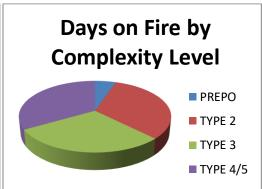
2019 ALTA IHC SEASON DATA

	QUESTIONS	RESPONSE	
	AVAILABLITY		
1	Total days crew was assembled?	179	
1a	Start Date	4/22/2019	
1b	End Date	10/17/2019	
2	Total number of days assigned to incidents? (Includes travel)	110	
2a	How many days were in official travel status?	14	
2b	How many 14 day assignments were completed during total number of days assigned?	4	
2bb	How many assignment extensions?	0	
2c	Number of days on project work while assigned? (list specific type: e.g Trails, fuels etc.)	2	
2d	Number of days on project work while not assigned?	18	
3	Total number of days off?	40	
3a	Days off in pay status?	8	
3b	Days off in non- pay status?	32	
3c	Number of days in station or otherwise and not accounted for above?	11	
	TRAINING		
4	Number of days in training?	8	
5	Number of days of non fire mandatory training?	1	
6	Number of instructor hours dedicated to non-crew training courses?	40 +	
6a	Number of task books initiated?	11	
6b	Number of task books completed?	16	
	TRANSPORTATION		
7	Total miles driven? (Total of all vehicles)	72,605	
8	How many vehicles do you have?	5	
9	Number of vehicle accidents? (Vehicle down for repair due to accident)	0	
9a	Number of injury vehicle accidents?	0	
9b	Vehicle accidents above where fault was Government Driver?	0	
10	Number of days vehicle down for failure or repairs? (Non-accident, total all vehicles)	0	
11	How many times did your crew fly? (Count each leg as a flight)	0	
11a	Commercial	n/a	
11b	Charter	n/a	
	PERSONNEL		
12	Total number of funded personnel on crew?	23	
13	On average how many personnel did you have on incidents?	21	
13a	Number of days crew leadership fulfilled incident leadership positions?	27	
14	Total number of career appointments? (excluding apprentices)	9	
15	Number of apprentices on crew?	0	
16	Number of career positions that were vacant?	0	
	ACCIDENTS AND INJURIES		
18	Number of non-injury incidents? (bee stings, poison oak, etc)	2	
19	Number of injury accidents?	5	
20	Number of injury accidents that required medical attention? (no lost time)	5	
21	Number of injury accidents that required medical attention? (lost time)	2	
	PROJECTS		
22	Total Fuels Treatment Acres? (while assigned and unassigned)	45	
22a	Mechanical? (which includes RX prep work)	35	
22b	Burned?	10	

	Incident Support	
23	Number of shifts crew personnel filled other ICS positions while assigned?	11
23a	ICS Position(s) filled? ie; HEQB, FELB, etc	TFLD, ICT4, ICT5,HEQB

2019 Fires





Management Level	Date	Incident Name	Incident Number	Operational Periods
Type 4/5	6/12/2019	186	CO-SJF-000186	14
Type 4	7/2/2019	SOUTH MOUNTAIN ASSIST	UT-NWS-000225	1
Type 4	7/3/2019	LONG HOLLOW CANYON	UT-NWS-000234	5
Type 4	7/12/2019	LEAMINGTON PASS	UT-FIF-190170	2
Type 3	7/16/2019	ROUND PEAK	UT-UWF-000332	4
Type 4	7/20/2019	SLIDE	WY-BTF-001908	4
Type 4	7/23/2019	LAVA	ID-TFD-000165	2
Type 3	7/26/2019	BONELLI PEAK	NV-SND-590329	2
Type 3	8/2/2019	PEAVINE	UT-MLF-099115	3
Type 4	8/5/2019	STAR POINT	UT-SES-009153	2
Type 3	8/7/2019	SHELTER PASS	UT-BRS-000522	3
Type 2	8/11/2019	NETHKER	ID-PAF_000500	8
Type 3	8/21/2019	GOOSE POINT	UT-NWS-000623	4
Type 3	8/28/2019	PEDRO MOUNTAIN	WY-RAD-019341	8
Type 2	9/4/2019	STINK WATER	WY-PAX-000453	6
Type 4	9/15/2019	DEER CREEK	UT-NES-200779	2
Type 3	9/16/2019	FRANCIS	UT-UWF-000793	4
Type 2	9/23/2019	JOHNSON	AZ-PNF-001556	8
Type 2	10/6/2019	MIDDLE MAMM	CO-WRF-000161	9

Crew Organization Chart

